





All about your Mini Me

Do it yourself Gym bag



NICKNAME:	 	

FAVORITE
DOLL NAME:

Our Icons





All cuddly, soft fabrics are organically sourced (kbA), machine-washable and suitable for tumble drying.



Manufactured under highest quality standards, with certificate and quality seal.



Baby doll that can drink and use the potty.



This doll is suitable for little ones (0+).



Multi-joint standing doll.



This Götz manufactured doll is produced unter the highest quality standards, it is numbered and limited.



Doll clothing is made from light and particularly soft material.



Bath baby.



This doll is safe for children 18 month and up.



Dolls with soft bodies, covered in a pillow case, can be machine washed (cold) and put into the drier. Dolls with hard bodies can be washed with a damp cloth. Clothing machinewashable (cold).



Doll with pacifier.

A WARM

TELLO IN THE WORLD OF GÖTZ DOLLS 2020



Creative play endows children with a world they can experience in active role-play only. Even more so they can assimilate all the impressions they have daily. The neutral look of our Götz girls and babies allows the child to interpret any emotion, like joy, sorrow or affection – they can feel understood.

Deliberately abstaining from electronic functions, fantasy can unfold boundlessly. Redundant amenities are reduced, the child can concentrate on play completely. Cognitive abilities such as learning, thinking, empathizing or memory are stimulated, as well as creativity and fine motor skills, thanks to endless variation and detail. Motor skills are also promoted through playing with the dolls.

Sincerely yours, The Götz Family







JUST LIKE ME

eye and hair colour just like you

find your mini me

Girls













HAPPY KIDZ
• fully jointed with
9 high quality joints











sleep eyes
soft body with ball jointed legs and arms
machine washable
can go into the dryer

Babies

BABY PURE LINA

1st Götz doll made of organic caoutchouc (more on page 40/41)











Watch our Lina clip
on Youtube!!

youtube.com Götz Puppenmanufaktur Int. GmbH



- soft body
- easy to dress and undress
- · machine washable
- · can go into the dryer





GÖTZ AQUINI BATHBABIES

- · drink & wet function
- · 100% waterproof
- · anatomically correct

















- · will not drown
- · will air dry in a short while







- · all organic fabrics
- · machine washable
- · can go into the dryer













I pack MY Suitcase

AND TAKE WITH ME ...





FLOWER POWER

You prefer to go in blooms
- no problem

34 03062 27-30 cm **34 01777** 42 | 46 | 50 cm





Our Götz gift bag

Our giftwrapping for more sustainability.

The gift bag made of cotton and linen, a very special gift wrapping with added value for creative ideas. E.g. used as gym or laundry bag. Your Götz magazine bears various Ideas, how you can use it.





Hannah AND HER Magic World





Do you follow our hashtag on instagram? #goetz4you





HANNAH PRINCESS 13 59072 50 cm | 11 pieces includes additional outfit









DO IT YOURSELF

LET YOUT OWN sparkle!



For you and your doll! Post your handcraft talents on instagram!

You need:

- scissors
- cardboard
- colourful glitter
- glue
- cutting mat





Print the crown below onto the cardboard. Cut it out. If you need a hand, your parents surely won't mind helping.



Put the glue onto one side of the cut out crowns distribute carefully to make sure the alitter stavs on.



Mini Me

Sprinkle the glitter onto the crown you can repeat this. Work on a cutting mat to reuse the alitter falling aside.





1 34 02631 37 cm

2 34 02746 Unicorn saddle and tack 34 02813 30-33 cm 34 02814 42-46 cm 34 02815 45-50 cm

4 34 02918 45-50 cm

5 34 02471 30-33 cm 34 02472 42-46 cm 34 02473 45-50 cm



Ballerinas

NEED TO TAKE CARE OF THEMSELVES







SUMMET, SUN, CACTUS



You need:

- 1 banana
- 1/4 avocado
- 50g mango
- 50g pineapple
- 1 kiwi
- orangejuice/water







Stir and add water and /or juice to your liking.



Yummv!



new

GOGGLES 34 03178

to be in the know under water

GLITTER SANDALS 34 02719 42-50 cm



FLOWER POWER The bikini for beach and outdoor pool **34 02849** 45-50 cm

DEEPLY RELAXED the yoga style with coordinating mat **34 03156** 45-50 cm

PERFECT 10 piece summer outfit for beach, city & sea **34 01754** 45-50 cm

Summer, Sun & Sea are healthy





Show us your summer story!
You & your doll!
Do you know our hashtag?
#goetz4you



34 03136 30-33 cm **34 03137** 42-50 cm



34 03198 30-50 cm









Tinker your straps braid

Remnants (e.g a wornout denim), wool or cord and fix at the edges a carabiner.



Add Eyelets

Fix an eyelet (approximatly 14mm diameter) at the four edges of your Götz gift bag.



Decorate!

Decorate your new gym bag to your liking, e.g. wool pompoms, fabric paint or cool patches.





34 02837 30-33 cm

34 02838 42-46 cm



3 34 03039

punch!



34 03048 27-33 cm **34 02961** 42-50 cm





DO IT YOURSELF

Greate your own Outfit



You need:

- · textile paint
- · a sponge
- · a printout of your preferred motive
- · scissors
- · a brush
- · a smock
- \cdot a piece of clothing from you or your doll



Gut out & colour

Wear your smock and cut out your printed motive carefully with your scissors. If you need help surely someone will be happy to give you a hand. Add the paint onto your sponge and dab it carefully. Little hint: fix your printout with a glass so it cannot slip.



Take off the printed template when you are happy with the result or take your brush and improve your design carefully. Let it dry and be proud of your very own design piece.



©

We would love to see your very own mini me creation on Instagram!
#goetz4you



PRETTY BOWS
Splendid look on hot days
34 03155 45-50 cm



TWIN PANTS
Cool pants in several colours - why not?
34 01651 45-50 cm



34 02676 45-50 cm



34 03147 45-50 cm

WHAT MEANS **Mini Me?**

A mini me is a smallerversion of yourselve. Have a

I look for your favorite piece

in your cupboard and find the mini me for your doll in our Götz boutique.



34 02811 42-46 cm



34 03169 45-50 cm



COSY & COMFY Comfortable underwear for any outfit **34 02933** 30-33 cm / 45-50 cm



WITH A VIEW Reading with style Glasses 34 02649



Glasses 34 02958



LITTLE SPARKLE Glamour with every step **34 03045** 42-50 cm







BALLETT LOOK Sweet and frisky the trendy glitter tutu **34 02926** 45-50 cm



new HANNAH AT HER FRIEND

20 59094

50 cm

Spails



HEARTS EVERYWHERE Sixties look with a rocking skirt **34 03033** 45-50 cm





You like to style bair?

goetz-puppen.de/en/styling/ stylingtips.html

We created a vast variety of hairstyling tips.



BRAIDED bairstyles

Split two hairstrands at the partition and start turning them into one another. Take more hairstrands with every turn away from your face until you created a kind of wreath.



1 17 92055 50 pieces

2 11 92054 58 pieces

3 11 92052 58 pieces

4 11 92053 58 pieces





I words can be used to translate

I one German one. Why is that? It I depends on the country the English I I is spoken. So autumn will be used I for "Herbst" in Great Britan as well I as Australia and in the United States I I fall will be used. Spring is used to I translate "Frühjahr" and summer to

translate "Sommer" in Great Britain,

Australia as well as the United States.

Which season is your favorite one?



ALLROUNDER

Perfect boots for sun and rain

34 03027 42-50 cm











HANNAH AND HER DOG 20 59095

50 cm | comes with dog, dog's coat and dog carrier bag





Pferdeexpertin?





WANT MORE?

On our Götz page you can find exciting riddles, games, colouring patterns and many more!

Floral wreath EASY TO MAKE!



Seperate the stalk of the flower underneath the blossom just to achieve a needle eye. Afterwards you pull through the needle eve the stalk of the following flower repeat until it can fit around your head. Maybe your doll wants such a wonderful wreath as well.



















Follow our Hashtag!









Bicycle & scooter seats



DASH LIKE THE WIND and still safe in our bicycle


seats for all dolls


Additional colours: 34 02630 34 02960













34 02695 30-33 cm **34 02696** 42-46 cm **34 02711** 45-50 cm



our equestrian SIIIS







34 01553 45-50 cm | 7 pieces



Never miss the right protection!

new \ 34 02721 45-50 cm 34 03177 27 + 30-33 cm





know?

In difficult tournaments it is compulsory to ride on kerb. If one bridles this way, the horse carries two sets of bits in its mouth.

MIA LOVES HORSEBACK RIDING 16 13026 27 cm | sleeping eyes

Can you find the sticker to go here?



HORSE BLANKET 34 01933 27cm | without horse



34 02637 6 pieces

Saddle





borses to brush



THE COZY SIDE OF





Winter Wonderland







Do you follow our hashtag on instagram? #goetz4you



Cool 4 Winter!

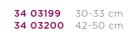














34 03175 30-50 cm



32 00640 30-50 cm



33 00955 30-50 cm



34 02529 30-50 cm



34 02532 30-50 cm





34 02911 30-50 cm ACCESSORIES for cuddling



19 20531

POLAR BEARS AND penguins

Surely you know the story of Lars, the little polar bear and his friend Caruso, the penguin. But did you know that they will never meet in real life? Polar bears live at the north pole whereas penguins live at I the south pole.



34 02530 42-50 cm



34 02531 30-50 cm **34 02533** 42-50 cm





34 02425 42-46 cm





Practice makes perfect!
Here you can learn how to dress and undress your doll masterly.

youtube.com - Götz Puppenmanufaktur Int. GmbH

34 02279 42-46 cm



34 03117 30-33 cm **34 03118** 42-46 cm

2 34 02534 42-50 cm

34 03128 30-33 cm **34 03129** 42-46 cm

4 20 20939 33 cm

34 02923 30-33 cm **34 02924** 42-46 cm

6 20 27198 42 cm

7 19 20934 33 cm

LARGE **family**

Did you know the leopards are cats? Just like the lion, the jaguar, the lynx any many more. How many cat species do you know?



Holiday styles FOR SPECIAL OCCASIONS





FOR Hashionistas
AND Girlies



34 02537 42-50 cm



34 02324 42-50 cm



34 02715 42-50 cm



STYLIST 34 02239 35 pieces









34 03170



Headband for you and your doll! #goetz4you

















Katharina's dress and cape are the must have for your New Year's Eve party!





WHITENESS 34 02601 45-50 cm





DREAMS IN BROCADE 34 03032 45-50 cm



On Youtube you can find sensational hairstyling tips!

youtube.com - Götz Puppenmanufaktur Int. GmbH



34 01145This set assures the perfect party hairstyle

BE THE Star OF THE evening!





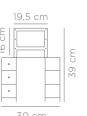
34 02299 45-50 cm

KITTEN DREAMS 34 02600 45-50 cm

YEAH!

GLITTER GLAMOUR 34 03030 45-50 cm













Do you follow our instagram hashtag? #goetz4you

COOKIE ACCESSORIES SET 34 03040

Summer can start! | 9 pieces





KNITTING INSTRUCTIONS



DOLL SIZES 36-40(41-45)46-50 cm

DRESS

Width: ca. 28(36)40 cm Length: ca. 19(22)25 cm

FLUFFY CARDIGAN

Width: ca. 28(34)40 cm Length: ca. 16(18)20 cm

MATERIAL

- Schachenmayr CATANIA (125 m/50 g): ca. 30(40)50g white
- 2 buttons
- 1 decorative knob
- · Schachenmayr CATANIA Glamour (142 m/50 g): ca. 80(90)100 g rose colour
- Schachenmayr Baby Smiles LENJA **Soft** (85 m/25 g): ca. 50(55)60 g rose colour
- 2 buttons dress
- 4(5)5 buttons for cardigan
- Needle and set of needles no. 3, 3.5, 4 and chrochet needle no 3

STITCH TEST:

Stocking stitch with Catania and needle no. $3.5\ 23\ loops$ and $32\ rows = 10x10\ cm$

Stocking stitch with Catania Glamour and needle no. 3.5 24 loops and 32 rows = 10x10 cm

Stocking stitch with Lenja Soft and needle no.4 20 loops and 29 rows = 10x10 cm



- 1. Border pattern 2 loops right
- 2. Stockinette stitch
- Garter stitch front and back side right, 1 round left
- **4.** Hole pattern 1st row (front side): continously 2 lps. right together, 1 yarn over needle

2nd row (back side): all lps. right, yarn over needle, repeat 1st and 2nd row continously



Front side: start with needle no. 3.5 and Catania Glamour rose colour 76(88)100 lps. for the ruffle. 1. wrong side row right, then knit 3 cm in hole pattern IV. Leave lps. 2nd ruffle: start with Catania white 76(88)100 lps., 1 wrong side row right, then knit 2 cm right side facing. Leave lps. Place second ruffle on first ruffle and knit together the lps. with Catania white (= 1 lp. Catania white and 1 lp. Catania Glamour and cast off together). Knit 1 wrong side row right continuously knit together 2 lps. = 38(44)50 lps. Go on with 2 rows right

side facing with Lenja Soft and continue knitting with Catania Glamour.

Neckline: Cast off 13(16)19 cm the middle 6(6)8 lps. from ruffles and from both sides in every 2nd row 1x3, 1x2(1x3, 1x2)1x3, 2x2 lps. cast off 15(18)21 cm from ruffles the remaining each 11(14)14 shoulder stitches.

Back side: Start as before. Divide your work at 10(13)16 cm from ruffles in the middle and finish both parts separately. Cast off all lps. at the same height as on the front side

Sleeves: Start with Catania white 48(52)56 lps. for ruffle. 1 wrong side row right, then knit 3 rows right side facing. Knit 1 wrong side row and knit together 2 lps. = 24(26)28 lps. Knit 2 rows right side facing with Lenja Soft rose colour and continue with Catania Glamour rose colour. Take 7(8)10 x 1 lps. on each side in every 4th row for the diagonal of sleeves = 38(42)48 lps. Cast off all lps, from 10(12)14 cm from start.

Work out: For the neck ruffle start with Catania white 100(108)120 lps. and needle no. 3.5. 1 wrong side row right, then knit 3 rows right side facing. Knit 1 wrong side row right and continuously knit together 2 lps. = 50(54)60 lps. Knit 2 rows right side facing with Lenja Soft rose colour. Cast off all lps. Sew on the ruffle to the neckline with kitchener stitch. Crochet around the opening on the back with 1 row of firm lps. and 1 row slip stitch by using Catania Glamour while working in 2 button holes along the right edge. Seam the buttons matching on to the opposite side.








needle no. 3.5 and Catania white 80(88)96 lps. and knit 5 rows in border pattern. Continue with Lenja Soft in rose colour and needle no. 4 right side facing. Take off 22(24)26 lps. during the 1st row = 58(64)70 lps. 8(10)11 cm from start. Divide your work as follows: right front side = 13(15)17 lps., back side = 32(34)36 lps., left front side = 13(15)17 lps. Complete each piece separately.

Right front side: knit right side facing 13(15)17 cm from start of neckline on the right edge Cast off 2x2, 1x1(2x3, 1x1)2x3, 1x1 lps. in every 2nd row. 16(18)20 cm from start cast off

Left front side: Knit mirror-inverted. Back side: knit right side facing. Cast off all lps. at the same height as on front pieces. Sleeves: Start with needle no. 3.5 and Catania white 24(26)28 lps. and knit 5 rows in border pattern. Continue right side facing with needle no. 4 and Lenia Soft rose colour, Take 6(7)8x 1 lps, on each side in every 4th row for the diagonal of sleeves = 36(44)44 lps, Cast off all lps, from 8(10)12 cm from start.

Work out: Close shoulder and sleeve seams. Insert sleeves. For the neckline use needle no. 3.5 and Catania white 40(46)50 lps, and knit 5 rows in border pattern. For the cuff on the right front side take 36(42)48 lps. with Catania white and knit 7 rows in border pattern. *While knitting 2nd row 4(5)5 lps. work out button holes as follows: From seam edge knit 3(4)3 lps., transfer 2 lps. without knitting, lift the last lp. onto the left needle and immediately knit 2 lps. in between *. Repeat from * to * with each 7(6)8 lps. Knit ends with 3(4)3 lps. Knit the same cuff on the left front side but without button holes. Sew on matching buttons.



Pattern

2 loops left by turns

front side right side facing back side left side facing

right in rounds: 1 round









Let us be past of your doll soom on instagram!
#goetz4you







SAVE TRAVEL 34 01945

34 02941 Additional colour





LOFT BED CITY STYLE 34 02260

13 pieces | without doll with slide and climbing wall



34 025704 pieces | without doll and accessories



34 01578 41 x 15 x 20 cm | without doll



FOLDABLE HIGHCHAIR 34 03073 for all dolls





34 03159 30-33 cm **3 34 03020** 30-33 cm **34 03160** 42-46 cm

2 17 87026 22 cm

34 03021 42-46 cm **34 03161** 30-33 cm 18 27992

6 34 02460 30-33 cm

42 cm

DO IT YOURSELF

pillowcase gift bag



Do it yourself means being creative with little effort and tinker beautiful things yourself. Why not with this idea?

You need

- a Götz gift bag small or large
- a potato stamp of your choice
- fabric paint



How to handcraft a potato stamp you can download from ous unicosn pasty guide.

goetz-puppen.de







Press the stamp onto the fabric.



Now just add details - hurray







Parents

Our dolls are sustainable!

Every Götz doll can be **repaired**. Is there a blemish, sickness or injury of any kind, our **doll hospital** loves to take care of. Please add to doll patient our admission form filled in. This is important, so we can eveluate and solve the problem best possible.

There will be no boredom with our Götz dolls. They are extremely changeable, because they are not created for a special theme. Our vast choice of acessories ensures variety.

Thanks to our **high quality standards**, our Götz dolls are **very durable**. They can be passed on and be a companion through the next generations childhood.



Regularly we post news from our Götz world of dolls on our instagram. Follow us and check it out!





Development of your child through play

Creative play is a very important for children, they increase with ease their motor skills, creativity and selfesteem.

Our Götz dolls are created for exactly that. Due to the various play possibilities they leave your child enough **freedom for their own iniative**, ideas and rules. There is the right doll for every agegroup.

Did you know that children achieve cognitive and social competence through roleplay - as if games with dolls - from their 3rd year on.

Children play in their 1st 6 years approximately 15.000 hours (7-8 hours a day) to be able to develop. With this fact in mind we create our world of play! Buttons, buttonholes, shoestrings or ribbons allow practice when playing and enhance development with ease.

Albert Einstein said:

"Play is the highest form of research"

Little hint: just watch your child when playing and you will be amazed what you learn about your little darling!

on the run

34 02864 for all dolls

Additional colours:



34 02865 for all dolls





34 02869 for all dolls



82 cm



34 02877

for all dolls







Additional colours:



34 02055 for all dolls



34 03058 for all dolls



34 02866

for all dolls

Additional colours:



34 02380 for all dolls



34 03081 for all dolls







61,5 cm

Creative Fun?

Come and visit us on our website goetz-puppen.de/en/painting-und-puzzles.html!

You will find a steadily growing number of painting, recipe or mystery fun.







GÖTZ PUPPENMANUFAKTUR INT. GMBH

Einberger Straße 113 | 96472 Rödental | Germany Phone +49 (0)9563/909-0 | Fax +49 (0)9563/4441 info@goetz-puppen.de



Instagram: goetz_puppen Youtube: Götz Puppenmanufaktur Int. Gmbh www.goetz-puppen.de